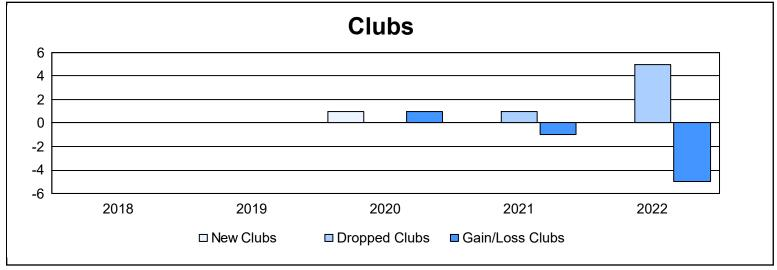
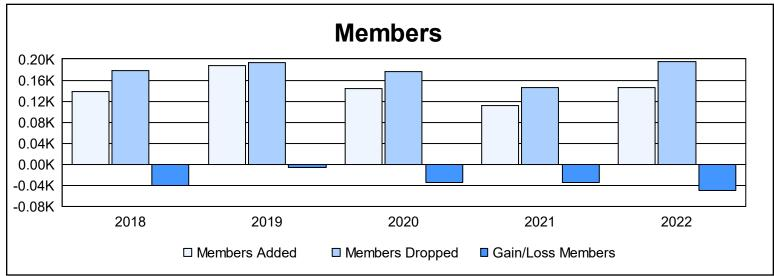
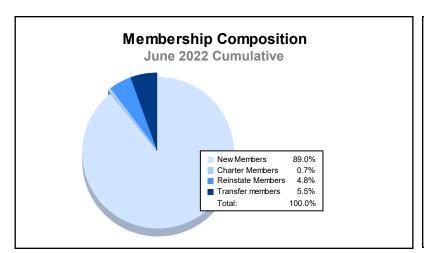
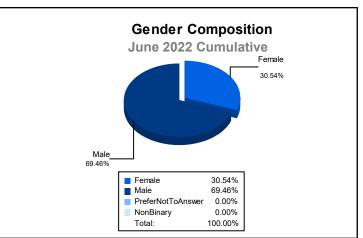
District 37 As of June 2022 Cumulative

Year	New Clubs	Dropped Clubs	Gain/ Loss Clubs	New Members	Charter Members	Reinstate Members	Transfer Members	Total Member Added	Total Members Dropped	Gain/ Loss Members
2017-2018	0	0	0	128	0	3	8	139	179	-40
2018-2019	0	0	0	169	0	12	6	187	193	-6
2019-2020	1	0	1	110	20	6	7	143	177	-34
2020-2021	0	1	-1	100	0	6	5	111	145	-34
2021-2022	0	5	-5	130	1	7	8	146	196	-50
Average	0	1	-1	127	4	7	7	145	178	-33









MBR0065 Page 2 of 2 10/11/2022 7:47:21AM